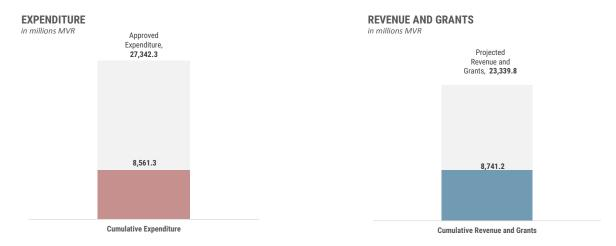
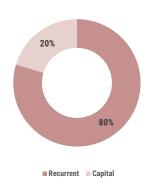
Weekly Fiscal Developments

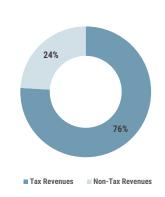
as at 23 May 2019 Week 21



EXPENDITURE COMPOSITION

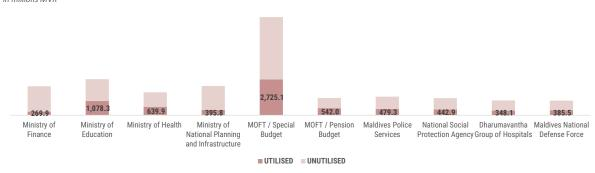


REVENUE COMPOSITION



BUDGET UTILISATION BY OFFICE

in millions MVR



The cumulative revenue and grants for the period 1 January 2019 to 23 May 2019 is MVR 8,741.2 million. Most significant receipts were received from tax revenues; TGST, GGST and Import Duty.

The cumulative expenditure for the period is MVR 8,561.3 million. The majority of expenditure during this period was spent on recurrent expenditure; salaries and wages, and allowances to employees. Notable spending on capital expenditure was for PSIPs, Investment Outlays and Lendings.

The overall balance for the period is a surplus of MVR 179.8 million, as revenue received was higher than expenditure.

Net Issuance for the week 19 to 23 May 2019 was MVR 45.1 million. Government securities valued at MVR 300.6 million matured during the week while MVR 345.7 million was issued.

Notes:

Figures in this report may be different to reports published by other offices as the figures are recorded the day it becomes realised to the Public Bank Account.

Total expenditure include figures where budget was consumed in 2018, but has been recorded as an expense in 2019. Cumulative 2019 expenditure is likely to be understated as expenditure for this period includes reversal entries for transactions for which budget has been consumed in 2018.

TABLE 1: SUMMARY OF GOVERNMENT FINANCES^{1/}

in mi	illions of MVR unless stated otherwise	Approved	Cumulative as at 23/05
Α	TOTAL REVENUES AND GRANTS	23,339.8	8,741.2
	Tax Revenues	16,506.5	6,639.7
	Non-Tax Revenues	5,648.7	1,724.6
	Capital Receipts	31.8	7.4
	Grants	1,353.0	398.9
	less: Subsidiary Loan Repayment	(200.3)	(29.4)
	TOTAL BUDGET	30,251.7	9,037.0
В	TOTAL EXPENDITURE (C+D)	27,342.3	8,561.3
С	RECURRENT EXPENDITURE	18,529.3	6,819.4
	Salaries, Wages and Pensions	9,529.2	3,475.2
	Administrative and Operational Expenses	8,949.7	3,007.5
	Losses and Write-offs	50.4	336.7
D	CAPITAL EXPENDITURE	8,813.0	1,742.0
	Capital Equipments	442.7	139.2
	Public Sector Investment Program	7,076.7	717.9
	Development Projects and Investments Outlays	792.6	519.8
	Lendings	90.0	365.0
	Budget Contingency	411.0	-
E	PRIMARY BALANCE - SURPLUS / (DEFICIT) (F+G)	(2,000.9)	725.2
F	OVERALL BALANCE - SURPLUS / (DEFICIT) (A-B)	(4,002.5)	179.8
G	Financing and Interest Costs	2,001.5	545.3
Men	norandum Items:		
	Loan Repayment	2,887.9	471.2
	Subscription to Multilateral Agencies	21.6	4.5
	Transfers to Sovereign Development Fund	705.6	468.4
	SDF Usable Funds	-	1,261.2

^{1/} Revenue and expenditure data are likely to vary as reconciliation work is ongoing.

TABLE 2: REVENUE DETAILS^{1/}

n millions of MVR unless stated otherwise		Cumulative as at 23/05	
TOTAL REVENUE AND GRANTS	23,339.8	8,741.2	
Tax Revenues	16,506.5	6,639.7	
Import Duties	3,183.8	1,211.4	
Business and Property Tax	3,451.4	1,269.3	
Business Profit Tax	2,172.1	898.0	
Withholding Tax	674.0	343.3	
Other Business and Property Taxes	605.3	28.0	
Goods and Services Tax	8,038.4	3,373.7	
General Goods and Services Tax	2,998.9	1,094.3	
Tourism Goods and Services Tax	5,039.5	2,262.8	
Royalties	80.1	44.7	
Revenue Stamp	45.3	15.4	
Green Tax	892.7	354.7	
Airport Service Charge	705.6	326.0	
Remittance Tax	109.1	44.5	
Non-Tax Revenues	5,648.7	1,724.6	
Fees and Charges	1,398.1	671.9	
Airport Development Fee	705.6	328.7	
Resident Permit	311.7	130.3	
Other Fees and Charges	380.8	212.9	
Registration and Licence Fees	417.5	162.8	
Property Income	2,123.7	545.6	
Rent from Resorts	1,855.8	466.1	
Land Acquisition and Conversion Fee	26.9	4.7	
Other Property Income	241.0	74.7	
Fines and Penalties	197.0	108.0	
Interest, Profit and Dividends	1,180.7	91.7	
SOE Dividends	874.0	20.3	
Interest and Profits	306.6	71.4	
Other Non-Tax Revenues	331.7	144.6	
Capital Receipts	31.8	7.4	
Grants	1,353.0	398.9	
Less: Subsidiary Loan Repayment	(200.3)	(29.4)	

^{1/} Revenue figures are likely to vary as reconciliation and recordings of revenue transactions in the cashbook is ongoing.

TABLE 3: EXPENDITURE DETAILS^{1/}

illions of MVR unless stated otherwise	Approved	Cumulative as at 23/05	
TOTAL BUDGET	30,251.7	9,037.	
TOTAL RECURRENT AND CAPITAL EXPENDITURE	27,342.3	8,561.	
RECURRENT EXPENDITURE	18,529.3	6,819.	
Salaries and Wages and Pensions	9,529.2	3,475.	
Salaries and Wages	4,352.0	1,542	
Allowances to Employees	3,612.2	1,311	
Pensions, Retirement Benefits and Gratuities	1,565.0	621	
Pensions	527.6	355	
Retirement Benefits and Gratuities	1,037.4	266	
Administrative and Operational Expenses	8,949.7	3,007	
Travelling Expenses	141.9	68	
Administrative Supplies	609.0	195	
Administrative Services	1,989.2	584	
Operational Consumables	657.4	325	
Training Expenses	423.0	105	
Repairs and Maintenance	277.1	118	
Financing and Interest Costs	2,001.5	545	
Grants, Contributions and Subsidies	2,850.6	1,063	
Aasandha	1,000.0	323	
Subsidies	1,073.3	407	
Grants and Contributions	777.3	333	
Losses and Write-offs	50.4	336	
CAPITAL EXPENDITURE	8,813.0	1,742	
Capital Equipments	442.7	139	
Furniture, Machinery and Equipment	394.7	138	
Vehicles	48.1	,	
Minor extensions	0.0	-	
Public Sector Investment Program	7,076.7	717	
Land and Buildings	1,954.3	155	
Roads, Bridges and Airports	2,268.2	365	
Wharves, Ports and Harbours	810.6	56	
Other Infrastructure Assets	2,043.5	141	
Development Projects and Investments Outlays	792.6	519	
Development Projects	7.8	(
Investment Outlays	784.8	518	

n millions of MVR unless stated otherwise	Approved	Cumulative as at 23/05
Lendings	90.0	365.0
Domestic Lendings	90.0	365.0
Foreign Lendings	-	-
Budget Contingency	411.0	-
Memorandum Items:		
Loan Repayment	2,887.9	471.2
Subscription to Multilateral Agencies	21.6	4.5
Transfers to Sovereign Development Fund	705.6	468.4

^{1/} Expenditure figures are likely to vary as reconciliation work is ongoing.

TABLE 4: BUDGET UTILIZATION OF ACCOUNTABLE GOVERNMENT AGENCIES $^{1/}$

in Millions of MVR unless stated otherwise	Approved	Cumulative as at 23/05	
1 Presidents Office	121.0	54.4	
2 People's Majlis	215.4	65.0	
3 Judicial Service Commission	10.9	3.1	
4 Department of Judicial Administration	434.2	155.4	
5 Elections Commission	105.4	65.3	
6 Civil Service Commission	21.7	7.4	
7 Human Rights Commission	23.4	7.9	
8 Anti-Corruption Commission	32.2	10.8	
9 Auditor Generals Office	52.0	17.0	
10 Prosecutor Generals Office	67.4	20.8	
11 Maldives Inland revenue Authority	82.8	29.9	
12 Employment Tribunal	6.9	2.0	
13 Maldives Media Council	4.3	1.4	
14 Maldives Broadcasting Commission	9.2	3.	
15 Tax Appeal Tribunal	4.7	1.	
16 Local Government Authority	55.7	9.0	
17 Information Commisioners Office	3.8	1.3	
18 National Integrity Commission	8.8	2.	
20 Ministry of Finance	2,203.9	269.	
21 Ministry of Defense	139.7	42.	
22 Ministry of Home Affairs	52.1	12.	
23 Ministry of Education	2,744.6	1,078.	
24 Maldives Islamic University	40.2	14.8	
25 Maldives National University	235.0	53.	
26 Ministry of Foreign Affairs	259.8	98.	
27 Ministry of Health	1,741.8	639.	
28 Ministry of Economic Development	145.2	16.7	
29 Ministry of Tourism	180.9	23.3	
30 Ministry of Youth, Sports and Community Empowerment	238.8	55.0	
31 Ministry of National Planning and Infrastructure	2,225.3	395.8	
32 Ministry of Fisheries, Marine Resources and Agriculture	136.9	17.5	
33 Ministry of Islamic Affairs	388.9	102.	
34 Ministry of Environment	1,785.1	65.4	
35 Attorney Generals Office	26.0	8.	
36 Ministry Of Gender, Family and Social Services	183.8	67.	
37 MOFT / Special Budget	7,473.5	2,725.	
38 MOFT / Pension Budget	1,318.8	542.	
39 Maldives Police Services	1,415.8	479.	
40 Maldives Customs Services	191.9	66.	
11 National Social Protection Agency	1,300.2	442.	
42 Dharumavantha Group of Hospitals	1,125.4	348.	
43 Councils	656.1	255.	
44 Family Protection Authority	7.7	1.	
45 Maldives National Defense Force	1,114.8	385.	
46 Maldives Correctional Services	322.7	100.3	
47 Maldives Immigration	168.9	25.3	

in Millions of MVR unless stated otherwise	Approved	Cumulative as at 23/05
48 Ministry of Higher Education	372.7	100.1
49 Ministry of Housing and Urban Development	324.1	21.9
50 Ministry of Transport & Civil Aviation	323.0	71.2
51 Ministry of Communication, Science and Technology	73.3	27.3
52 Ministry of Arts, Culture and Heritage	47.1	13.9
53 National Disaster Management Authority	5.5	2.7
54 Supreme Court	22.7	7.6
TOTAL	30,251.7	9,037.0

^{1/} Expenditure figures are likely to vary as reconciliation work is ongoing.

TABLE 5: Government Securities

	For the week 19 to 23 May 2019 Cumulativ				Cumulative 2019		
	(A) Opening Balance	(B) Matured	(C) Issuance	(C)-(B) Net Issuance / (Net Repayments)	(D) Revaluation Adjustments	(A)-(B)+(C)+(D) Closing Balance	Net issuance / (Net Repayments)
Short term (upto one year)	16,448,178,854	294,695,000	345,695,000	51,000,000	2,570,000	16,501,748,854	1,488,437,000
Treasury Bills	15,834,265,000	294,695,000	345,695,000	51,000,000	2,290,000	15,887,555,000	1,608,437,000
MVR Treasury bills	14,074,400,000	287,000,000	338,000,000	51,000,000	-	14,125,400,000	613,700,000
RDC/USD Treasury Bills	991,365,000	7,695,000	7,695,000	-	1,290,000	992,655,000	225,237,000
USD Treasury Bills	768,500,000	-	-	-	1,000,000	769,500,000	769,500,000
Islamic Instruments	613,913,854	-	-	-	280,000	614,193,854	(120,000,000)
Mudharaba	370,000,000	-	-	-	-	370,000,000	(120,000,000)
RDC Mudharabah	215,180,000	-	-	-	280,000	215,460,000	-
Murabaha	28,733,854	-	-	-	-	28,733,854	-
Wakalah bi al-Isthithmar	-	-	-	-	-	-	-
Long term (over one year)	14,580,723,886	5,936,018	-	(5,936,018)	-	14,574,787,867	(31,169,388)
Sovereign Bonds	5,397,000,000	-	-	-		5,397,000,000	-
MMA Bond	6,135,723,886	5,936,018	-	(5,936,018)		6,129,787,867	(31,169,388)
Pension Bonds	3,048,000,000	-		-		3,048,000,000	-
Sukuk Murabaha	-	-	-	-		-	-
TOTAL	31,028,902,739	300,631,018	345,695,000	45,063,982	2,570,000	31,076,536,721	1,457,267,612

Notes:

¹⁻ All securities are at face value

²⁻ The revaluation column shows the adjustment amounts that arise when the USD denominated values are converted to MVR at the prevailing USD-MVR reference rate.

³⁻ The Exchange rate used to convert RDC Treasury Bills is 15.39

⁴⁻ USD-MVR reference rates are as per rates provided on MMA website

⁵⁻ Data Source: Maldives Monetary Authority and Ministry of Finance

Definitions	
Total Revenue and Grants	Sum of all taxes, non-tax revenue, capital receipts, grant inflows, and other realised gains, less subsidiary loan repayment
Total Expenditure	Sum of recurrent and capital expenditure (excluding loan repayments and payments to multilateral institutions)
Recurrent Expenditure	Expenditure incurred for salaries and wages and other operational expenses
Capital Expenditure	Expenditure incurred for capital equipments, PSIP, development projects and loan outlays
Public Sector Investment Program	PSIP does not include recurrent project costs
Primary Balance	Overall fiscal balance excluding financing and interest costs
Overall Balance	Total revenue and grants less total expenditure
Issuance	Total government securities issued during the period
Net issuance	Sum of total government securities issued less total government securities redeemed
Total Outstanding	Total government securities outstanding as debt
SDF Usable Funds	Total cumulative inflows less investments
Treasury Bills	A Treasury Bill (T-Bill) is a short-term source of government security, yielding no interest but issued at a discount on its redemption price. T-bills are issued in accordance with the Prospectus for Treasury Bills Tap and the Prospectus for Treasury Bills Auction. At present, they are offered for 28-day, 91-day, 182-day and 364-day tenures and are sold at a discount. Currently T-Bills are issued in Maldivian Rufiyaa (MVR Treasury Bills) and United States Dollars (RDC/USD Treasury Bills).
Treasury Bonds	A treasury Bond (T-Bond) is a medium to long term source of government security. Currently these securities pay a coupon periodically over its life.
Mudharaba	It is an Islamic contract in which one party supplies the money and the other provides management expertise to undertake a specific trade.
Murabaha	It is a sales contract where the bank buys a product on behalf of a client and resells the product to the same client by clearly mentioning the cost incurred in buying the product and the margin or the mark-up when reselling the product to the client.
Wakalah bi al-Isthithmar	An investment agency contract in which the capital provider (muwakkil) mandates his agent (wakil) to perform particular mua'malah transaction or investment and in return the agent will receive a fee (ujr) for the service.
Sukuk Murabaha	Murabahah Sukuk is an Islamic trust contract which includes a disclosure of the original cost and the mark up. Murabahah in Islamic jurisprudence means a contract of sale for the equivalent price of the subject matter which includes its cost along with a known additional