Ministry of Finance | Series no: WCS/31/2020 | Publication Date: 13 December 2020

Weekly COVID-19 Spending Report

Issue 32

Total Health & Social Spending*

MVR 1.342.6

As of 10 December 2020, total spending towards COVID-19 health and social efforts stood at MVR 1,342.6 million; a 0.4% increase from the week before. In this review period 43.2% of total health and social spending was committed-spending.

In terms of week-on-week spending, MoH registered the highest spending compared to its peers at MVR 5.1 million. The majority of their spending was on their Operational Services and on Allowances to Employees. Over the review period, other agencies only reported small incremental changes in their spending.

Total Economic Response Spending**

million as at 10 December 2020



As of 10 December 2020, total disbursements made to ERP schemes stood at MVR 1,380.6 million, a 0.7% increase from the previous week.

Over the review period, MVR 9.9 million was disbursed towards the implementation of Income Support Allowance. There were no additional disbursements made towards any of the ERP schemes.

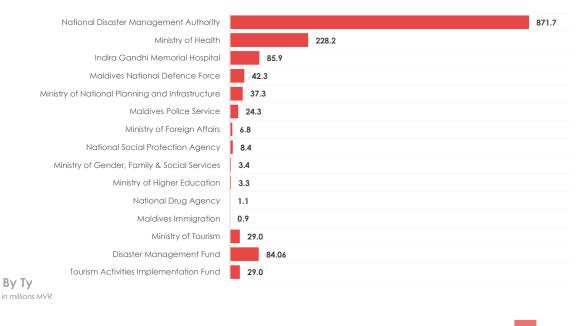
Note that additional allocations may not yet be reflected in the Public Bank Account. Data are likely to vary as reconciliation work is ongoing.

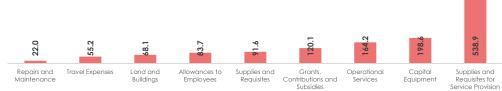
as at 10 December 2020

COVID-19 HEALTH & SOCIAL SPENDING

By Business Area & Trust Fund***

in millions MVR





Notes:

"The health & social-related spending figures in this report began on 11 February 2020 and include committed spending on COVID-19 related activities. This is shown to provide the most accurate and timely information.

** ERP Spending is a reflection of the realised figures in the Public Bank Account on the specified date. Approved but pending disbursements are not included.

*** Figures of 0.0 show spending less than MVR 0.1 million. Business areas spending MVR 0.0 million show minimal spending committed to COVID-19 efforts. As of 24 Aug 2020, the previously presented Zakat Fund figure will be included in the Ministry of Foreign Affairs spending figure.

This is a weekly publication pertaining to the committed spendings on COVID-19 efforts which will be published every Monday. The data cut-off date will be the Thursday of the preceding week

TABLE 1: SUMMARY OF COVID-19 HEALTH & SOCIAL SPENDING BY BUSINESS AREA 1/

in millions of MVR unless stated otherwise	Spending as at 10 December 2020
TOTAL	1,342.6
Ministry of Health	228.2
National Disaster Management Authority	787.7
Indira Gandhi Memorial Hospital	85.9
Maldives Immigration	0.9
Maldives National Defence Force	42.3
Maldives Police Services	24.3
Ministry of Foreign Affairs*	6.8
Ministry of Gender, Family and Social Services	3.4
Ministry of National Planning and Infrastructure	37.3
National Social Protection Agency	8.4
National Drug Agency	1.1
Ministry of Higher Education	3.3
Disaster Management Fund	84.1
Tourism Activities Implementation Fund	29.0

Notes:

1/Spending data are as at 10 December 2020 and are likely to vary as reconciliation work is ongoing.

* As of 24 Aug 2020, the previously presented Zakat Fund figure will be included in the Ministry of Foreign Affairs spending figure.

This table shows the relevant 2 trust funds disaggregated from their respective business areas. Respective business areas of these trust funds: National Disaster Fund under National Disaster Management Authority; and Tourism Activities Implementation Fund under Ministry of Tourism.

TABLE 2: COVID-19 HEALTH & SOCIAL SPENDING DETAILS^{1/}

in millions of MVR unless stated otherwise	Spending as at 10 December 2020
DTAL COVID-19 HEALTH SPENDING	1,342.6
Ministry of Health	228.2
Allowances to Employees	3.2
Capital Equipment	78.5
Operational Services	35.7
Repairs and Maintenance	6.6
Supplies and Requisites	3.3
Supplies and Requisites for Service Provision	94.0
Travel Expenses	6.8
National Disaster Management Authority	871.7
Domestic Budget	
Allowances to Employees	36.0
Capital Equipment	112.5
Grants, Contributions and Subsidies	17.5
Land and Buildings	31.2
Operational Services	112.4
Repairs and Maintenance	6.3
Supplies and Requisites	63.8
Supplies and Requisites for Service Provision	362.8
Travel Expenses	45.1
Disaster Management Fund	
Grants, Contributions and Subsidies	84.1
Indira Gandhi Memorial Hospital	85.9
Capital Equipment	4.3
Operational Services	4.5
Repairs and Maintenance	0.0
Supplies and Requisites	4.4
Supplies and Requisites for Service Provision	71.6
Maldives Immigration	0.9
Capital Equipment	0.3
Operational Services	0.0
Repairs and Maintenance	0.2
Supplies and Requisites	0.3
Maldives National Defence Force	42.3
Allowances to Employees	24.0
Capital Equipment	0.4
Operational Services	0.0
Repairs and Maintenance	2.6
Supplies and Requisites	15.2

in millions of MVR unless stated otherwise	Spending as at 10 December 2020
Maldives Police Services	24.
Allowances to Employees	20.
Capital Equipment	0.
Operational Services	0
Repairs and Maintenance	0
Supplies and Requisites	1
Travel Expenses	0
Ministry of Foreign Affairs*	6
Grants, Contributions and Subsidies	ć
Ministry of Gender, Family and Social Services	3
Capital Equipment	(
Operational Services	(
Supplies and Requisites	(
Supplies and Requisites for Service Provision	
Travel Expenses	(
Ministry of National Planning and Infrastructure	37
Land and Buildings	30
Repairs and Maintenance	(
Supplies and Requisites	(
Ministry of Tourism	29
Tourism Activities Implementation Fund	
Capital Equipment	
Operational Services	10
Repairs and Maintenance	4
Supplies and Requisites	
Supplies and Requisites for Service Provision	;
Travel Expenses	
National Social Protection Agency	8
Grants, Contributions and Subsidies	8
National Drug Agency	1
Operational Services	(
Supplies and Requisites	C
Supplies and Requisites for Service Provision	(
Ministry of Higher Education	3
Grants, Contributions and Subsidies	3

1/Spending data are as at 10 December 2020 and are likely to vary as reconciliation work is ongoing.

* As of 24th Aug 2020, amendment has been made to present the sum of domestic budget and Zakat Fund spending figures.

TABLE 3: SUMMARY OF COVID-19 HEALTH & SOCIAL SPENDING BY PAYMENT TYPE ^{1/}

Value in millions of MVR	Value as at 10 December 2020
TOTAL	1,342.6
Purchase Orders	492.3
Invoices Not Paid Yet	87.8
Payments	762.5

Notes:

1/Data as at 10 December 2020 and are likely to vary as reconciliation work is ongoing.

TABLE 4: SUMMARY OF COVID-19 ECONOMIC RESPONSE SPENDING BY COMPONENT 1/

in millions of MVR unless stated otherwise	Spending as at 10 December 2020
TOTAL	1,380.6
Covid-19 Recovery Loan Scheme	1,153.5
Income Support Allowance	164.3
Discount on Electricity Bills	62.8

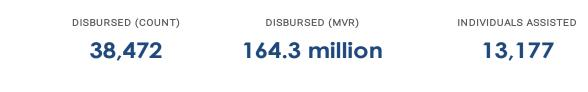
Notes:

Information in this table reflects the realised figures in the Public Bank Account on the specified date. Disbursements for ERP schemes not included (discount on water bills) in the table will be added once realised in the Public Bank Account.

1/Spending data are as at 10 December 2020 and are likely to vary as reconciliation work is ongoing.

SUPPORT FOR INDIVIDUALS & HOUSEHOLDS

Income Allowance



Discount on Water Bills

Discount on Electricity Bills

	No. of Households	Total Value of Discount (millions of MVR)		No. of Households	Total \ Disc (million
al	46,392	10.2	Total	98,722	
elco	495	0.1	Stelco	45,640	
naka	12,699	0.3	Fenaka	52,401	
IWSC	33,198	9.8	MWSC	681	

SUPPORT FOR BUSINESSES

COVID-19 Recovery Loan Scheme* BML SDFC DISBURSED (MVR) COUNT COUNT DISBURSED (MVR) 337.6 million 556.7 million 2,015 396 DISBURSED (USD) 8.0 million

Notes:

1/ Information in this section present the developments of schemes in the ERP. The data are sourced from the implementation agencies of the respective ERP schemes.

*The figures in this section present the disbursements made by BML and SDFC to support the implementation of the COVID-19 Recovery Loan Scheme.

DEFINITIONS	
Committed Spending	Total value of Purchase Orders and Invoices not paid yet for an account.
Total COVID-19 Spending	Sum of Recurrent and Capital spendings towards COVID-19 activities.
Recurrent Spending	Spendings comitted to COVID-19 related operational expenses such as medical consumables (e.g. masks and gloves).
Capital Spending	Spendings committed to COVID-19 related capital such as ventilators, medical facilities and isolation facilities.
Supplies and Requisites for Service Provision	This category primarily includes spendings on medical consumables, test kits and Personal Protective Equipment (PPE)
Grants, Contributions and Subsidies	This category primarily includes spendings which extend direct assistance to those in need, and spending from the Disaster Management Fund to stock up staple food.
Land and Buildings	This category includes spendings on the construction of structures used to treat and counter COVID-19. It primarily includes medical, isolation and quarantine facilities.
Capital Equipment	This category includes spendings on COVID-19 related diagnostic equipment, medical equipment for medical facilities, and furniture for new medical and isolation facilities.
Purchase Order	Transaction for which purchase orders are raised in the public accounting system.
Invoices Not Paid Yet	Goods and Services are received and Invoices are posted in the public accounting system.
Payments	Funds have been paid and the transaction is closed.
Income Support	This scheme will provide allowances to Maldivian workers who are unemployed or had their salaries (earnings for self-employed/ freelance workers) affected due to the COVID-19 pandemic.
COVID-19 Recovery Loan Scheme	The scheme is designed to provide financing for large businesses, SMEs, self-employed and freelance individuals affected by the COVID-19 pandemic. Ministry of Finance has partnered with Bank of Maldives and SME Development Finance Corporation to support the implementation of this scheme.

Note: All references to "good and services" in this report pertain to COVID-19 related efforts, including instances where it is not explicitly stated. Definitions have been revised on 17 May 2020